

JANUARY 2025

MDTSG Escutcheon shown with Lucas 940 Lever in Matte Black



SQTSG Escutcheon shown with Colonial 490 Lever in Natural Bronze



CVTSG Escutcheon shown with Meridian 310 Lever in Natural Bronze



CVTSG Escutcheon shown with Bauhaus 225 Lever in Dark Bronze



SQTSG Escutcheon shown with Windsor 900 Knob in White Medium



CVTSG Escutcheon shown with Apollo 450 Lever in White Bronze



Stocked Finishes:











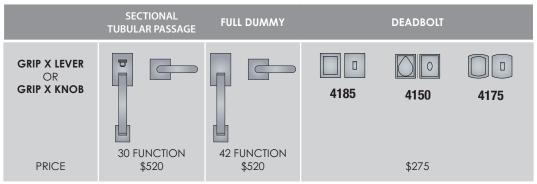




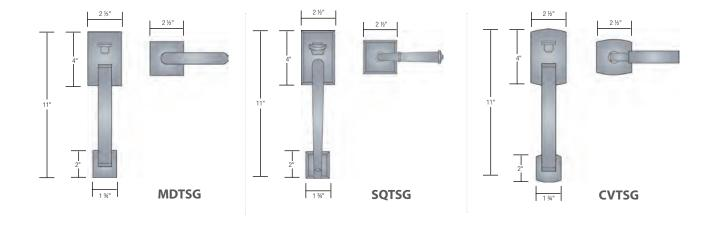
Our Sectional Tubular Sets are supplied as pictured below and may be paired with a matching Ashley Norton deadbolt, or any other electronic deadbolt by others (e.g. Level Lock+). Collars are available to allow most Ashley Norton deadbolts to be combined with a Level Bolt.

:	Patina		:	Escutcheon	:	Lever	Function	:	Handing
:	BZ Dark Bronze			Select from		Select any AN	Select from		L
:	WL White Bronze	TC Matte Black		table below	:	Bronze lever or	: table below	:	R
:	WM White Medium	NB Natural Bronze	:		:	Knob	* *	:	:


- Available with any Ashley Norton Solid Bronze lever or knob
- Supplied with tubular latch (as a passage function). Deadbolt must be purchased separately
- Specify door thickness, handling and backset (2 3/8" or 2 3/4")
- Minimum 1 ¾" door thickness; Maximum 2 ½" door thickness



Order 4185-COLLAR if 4185 or 4150 deadbolt is to be used with Level Bolt on 1 %" door. Price \$46 Order 4175-COLLAR if 4175 deadbolt is to be used with Level Bolt on 1 %" door. Price \$46







Ashley Norton's new Solid Bronze Sectional Grip by Lever or Knob Sets function as active passages for exterior and interior doors. Available in our bronze finishes with your choice of lever or knob. It can be paired with any Ashley Norton deadbolt for $5^{-1}/2$ " or other unique center-to-centers to secure a door. The grip set can also be paired with electronic deadbolts and keypads.

